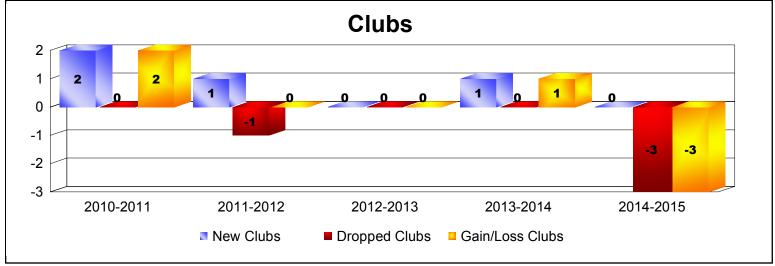
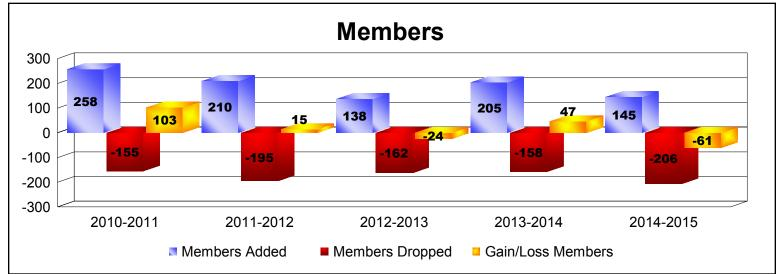
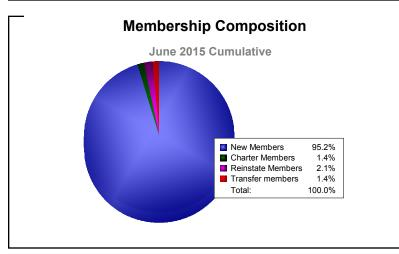
District LD 2

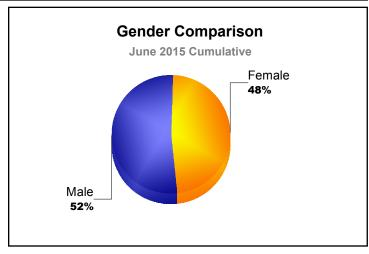
As of June 2015 Cumulative

Year	New Clubs	Dropped Clubs	Gain/ Loss Clubs	New Members	Charter Members	Reinstate Members	Transfer Members	Total Member Added	Total Members Dropped	Gain/ Loss Members
2010-2011	2	0	2	188	52	15	3	258	-155	103
2011-2012	1	-1	0	168	31	6	5	210	-195	15
2012-2013	0	0	0	128	0	6	4	138	-162	-24
2013-2014	1	0	1	165	25	14	1	205	-158	47
2014-2015	0	-3	-3	138	2	3	2	145	-206	-61
Average	1	-1	0	157	22	9	3	191	-175	16









MBR0065 Page 1 of 1 7/23/2015 9:08:22AM